

JENOPTIK AG – Fiscal year 2023

Dr. Stefan Traeger I Dr. Prisca Havranek-Kosicek | March 27, 2024

Disclaimer



This presentation can contain forward-looking statements that are based on current expectations and certain assumptions of the management of the Jenoptik Group. A variety of known and unknown risks, uncertainties and other factors can cause the actual results, the financial situation, the development or the performance of the company to be materially different from the announced forward-looking statements. Such factors can be, among others, geopolitical conflicts, pandemic diseases, changes in currency exchange rates and interest rates, energy supply, the introduction of competing products or the change of the business strategy. The company does not assume any obligation to update such forward-looking statements in this document in the light of future developments.

27.03.2024 Fiscal year 2023



Highlights 2023

Highlights 2023



Market environment

Operational development

Financial business development

- Megatrends relevant for Jenoptik remain intact
- Overall macro-economic environment has deteriorated
- Continued robust demand in the semiconductor equipment and some biophotonic areas
- Focus on output optimization and capacity expansion
- New medical technology site opened in Berlin in June
- Construction of new fab in Dresden is progressing according to schedule
- Positive business development in fiscal year 2023
 - Substantial increase in revenue and EBITDA
 - Order backlog remained at high level
 - Book-to-bill >1
 - Leverage substantially improved

27.03.2024 Fiscal year 2023

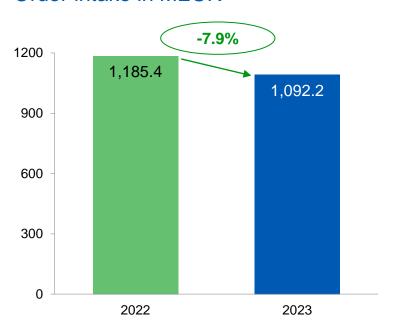


Fiscal year 2023 Group



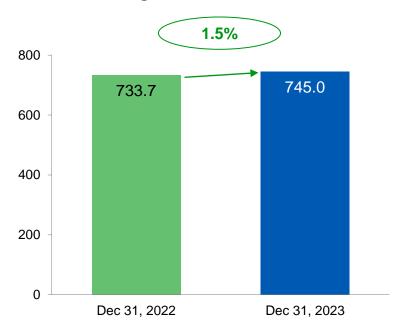


Order intake in MEUR



- Overall robust order intake dynamics, yet very high prior-year level not reached
- All segments reported lower order intake than in prior year
- Book-to-bill ratio 1.02 (prior year 1.21)

Order backlog in MEUR



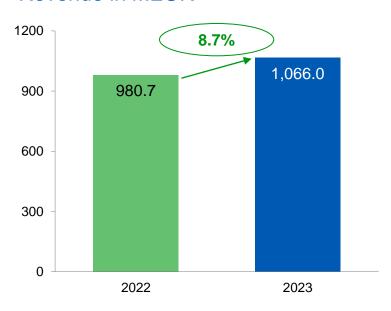
- Modest order backlog growth despite strong revenue increase
- Substantial increase at Non-Photonic Portfolio Companies,
 Advanced Photonic Solutions at high prior-year level, backlog of Smart Mobility Solutions down year-on-year
- ~87% to be converted to revenue in 2024 (prior year ~83%)

27.03.2024 Fiscal year 2023

EBITDA with stronger increase than revenue

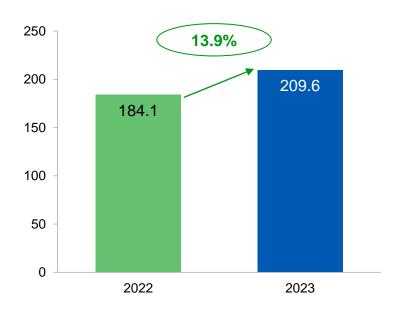


Revenue in MEUR



- Revenue growth mainly driven by Advanced Photonic Solutions
- Smart Mobility Solutions und Non-Photonic Portfolio Companies also contributed to growth

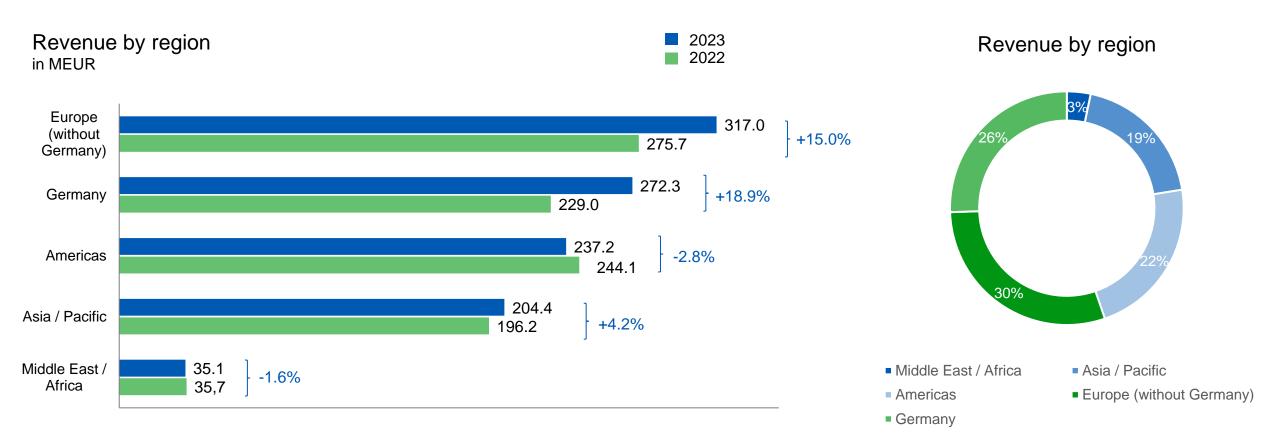
EBITDA in MEUR



- EBITDA margin up substantially to 19.7% (prior year 18.8%)
- Good operational performance of Advanced Photonic Solutions division and Non-Photonic Portfolio Companies

Revenue growth in particular in Germany and Europe





- Foreign revenue of 74.5% (prior year 76.7%)
- Strongest growth in Germany due to Advanced Photonic Solutions and Non-Photonic Portfolio Companies
- Top 7 customers accounted for ~43% of revenue





In million euros	2023	2022
Revenue	1,066.0	980.7
Gross margin	34.8%	35.3%
Functional costs	229.9	227.6
Other operating result	-14.3	
EBITDA	209.6	184.1
EBIT	126.3	101.9
Financial result	-15.0	-6.0
Earnings before tax	111.4	96.0
Earnings after tax (Group); of which discontinued operation	73.5 –0.3	57.0 –6.8
Earnings per share (euros; Group)	1.27	0.96

- Gross margin mainly affected by higher material and personnel costs
- Functional cost ratio of 21.6% (prior year 23.2%)
- Other operating result includes impairments of 12.7 million euros relating to Non-Photonic Portfolio Companies (prior year 13.9 million euros (mainly Interob))
- EBIT margin grew to 11.9% (prior year 10.4%)
- Financial result impacted by higher interest rates
- Tax rate 33.7% (prior year 33.5%), affected by non-taxeffective impairments
 - Cash-effective tax rate of 19.5% (prior year 20.8%)
- ROCE improved to 9.6% (prior year 7.9%)





In million euros	2023	2022	Change in %
Cash flows from operating activities before income taxes	193.7	157.5	23.0
Cash flows from operative investing activities	-66.3	-77.9	14.8
Free cash flow (before interest and taxes)	127.3	82.7	53.9
Cash conversion rate	60.8%	44.9%	n.a.
Equity ratio	54.2%	50.4%	n.a.

- Cash flows from operating activities mainly driven by higher earnings
- Free cash flow benefited from sale of real estate assets within Non-Photonic Portfolio Companies
- Working capital ratio improved to 28.6% due to higher revenue (31.12.22: 29.3%)
- Capital expenditure increased to 110.4 million euros (prior year 106.0 million euros) main investments: construction of the fab in Dresden, new location of medical business in Berlin, technical equipment
- Net debt at 423.1 million euros (31.12.22: 479.0 million euros)
- Leverage (net debt to EBITDA): 2.0 (31.12.22: 2.6)





KPI	2023	Target 2025
Share of green electricity	93.6%	(75%) New >90%
CO ₂ reduction	50.5%	(30%) New >55%
Diversity rate	29.4%	33% (unchanged)
Engagement score	75%	(72%) Better than global benchmark
CSR rate	49.0%	50% (unchanged)
	Share of green electricity CO ₂ reduction Diversity rate Engagement score	Share of green electricity CO ₂ reduction 50.5% Diversity rate 29.4% Engagement score 75%

Reach net zero (Scope 1+2) by 2035 at the latest

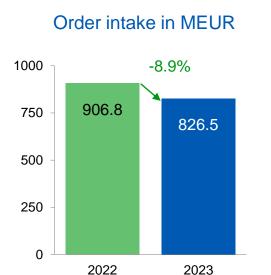


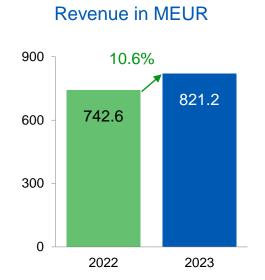


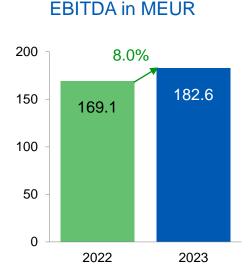
Fiscal year 2023 Divisions









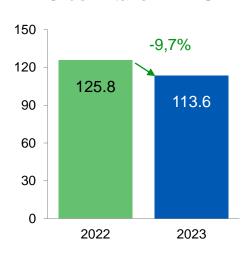


- Order intake remained at good level; book-to-bill ratio 1.01 (prior year 1.22)
- Order backlog broadly at prior-year level, continued high backlog especially in the semiconductor equipment area
- Substantial revenue growth in particular in business with the semiconductor equipment industry, Optical Test & Measurement influenced by AR/VR delayed market uptake
- EBITDA margin of 21.9% (prior year 22.7%), among others affected by development in Optical Test & Measurement area, mix effects and
 reversal of provision for onerous contracts

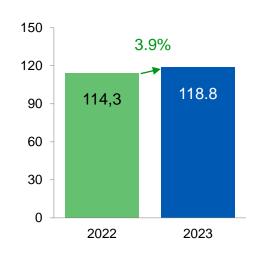




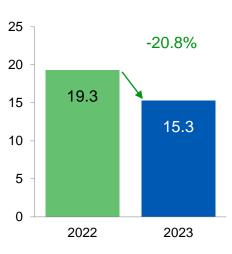




Revenue in MEUR



EBITDA in MEUR

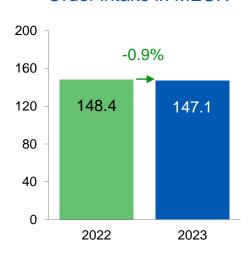


- Order intake: subject to project business; book-to-bill ratio of 0.96 (prior year 1.10; several major orders included)
- Order backlog remained at good level at 60.2 million euros (31.12.2022: 65.7 million euros)
- Revenue: growth in the Asia/Pacific region and in Europe; declining revenue in the US due to changes in the sales structure
- **EBITDA margin** reduced to 12.9% due to mix effects and investments in strategic markets (prior year 16.9%)

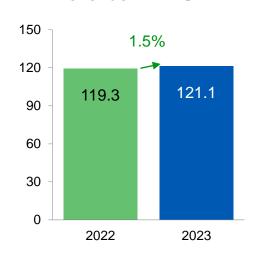




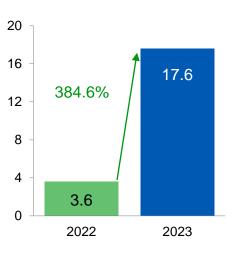




Revenue in MEUR



EBITDA in MEUR



- Order intake almost at prior-year level, in particular attributable to major order received by Prodomax; book-to-bill ratio of 1.21 (prior year 1.24)
- Order backlog grew by nearly 30% compared with year end 2022
- **Revenue** slightly exceeded prior-year level; growth especially in Europe
- EBITDA margin at 14.1% (prior year 2.8%), mainly attributable to improved earnings contribution in the automation area (prior year: negative impacts relating in part to projects of Interob)



Outlook

Outlook for 2024



Fiscal year 2024:

Further profitable organic growth expected

Expected development of key performance indicators in 2024


- Revenue growth in mid single-digit percentage range (2023: 1,066.0 million euros)
- EBITDA margin of 19.5 to 20.0 percent, including expected negative impact of approx. 0.5 percentage points for move to new site (2023: 19.7%)
- Capital expenditure slightly higher than in prior year
 (2023: 110.4 million euros)

Jenoptik's outlook is based in particular on high order backlog as well as an ongoing promising development in the core photonics business, especially in the semiconductor equipment sector. Our scheduled growth is subject to the proviso that the geopolitical risks do not worsen further. This includes, among other things, the Ukraine conflict with the sanctions that have been implemented and potential impacts on price developments, energy supply and supply chains. Portfolio changes are not included in this guidance.

Agenda 2025: Focus on profitable organic growth by utilizing well-established growth platforms



Jenoptik is on track to achieve its 2025 targets



Financial targets 2025

Revenue of ~1.2bn euros

Despite short-term market uncertainties

EBITDA margin of 21-22%

ROCE > WACC



Appendix

Dates and contact





27.03.2024

09.04.2024

10.-11.4.2024

17.04.2024

24.04.2024

08.05.2024

Financial Statements 2023

Roadshow Frankfurt

Roadshow Canada / US

Roadshow Helsinki

Roadshow Paris

Q1 2024



Andreas Theisen

Head of Investor Relations JENOPTIK AG

Phone: +49 3641 65-2291 andreas.theisen@jenoptik.com

Sabine Barnekow

Investor Relations Manager JENOPTIK AG

Phone: +49 3641 65-2156 sabine.barnekow@jenoptik.com

https://www.jenoptik.com

https://www.linkedin.com/company/jenoptik/

https://www.instagram.com/jenoptik_group/