# JENOPTIK AG Results of the 1st quarter 2014 and outlook





- Jenoptik 1<sup>st</sup> quarter 2014
- Segment reporting
- Outlook
- Appendix



## Start to the year in accordance with plan Good order situation, revenue rose



# Development of the markets and the general environment

- Semiconductor equipment and medical market with positive trend
- Demand from automotive and machine construction industry still remained rather subdued
- Political developments in the Ukraine and Russia
- Discussions on exports in the area of security technology in Germany

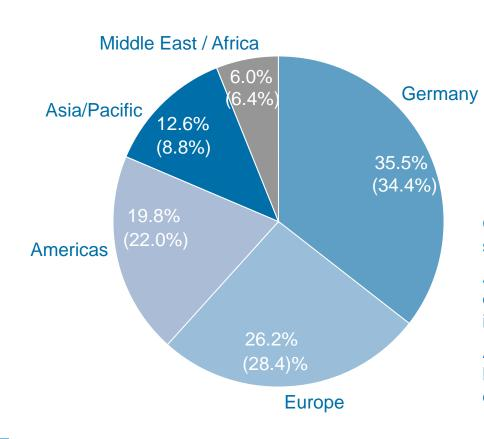
# Successful implementation of strategy has continued

- Operational excellence:
  - Launched projects for the development of the Group have successfully been continued (JOE, Go-Lean)
- Internationalization / customers
  - Revenue growth in Asia
  - Winning of new key customers

# 64.5 percent of revenue achieved abroad Strong growth in Asia



### Sales by region (as at 31.03.2014)



**Germany / Europe:** good domestic demand; slight decline in Europe

**Americas**: slight reduction, among other things due to a lower demand from the automotive industry

**Asia/Pacific**: substantial rise by about 48% **Middle East/Africa**: slight decline, development depends on individual projects

Jenoptik 1. Quartal 2014 2014-05-13 4

# Operationally on track: revenue increased EBIT at level of prior year







EBIT in million euros



Rise in revenue in the Lasers & Optical Systems segment compensated for the reduction in the two other segments

- Group EBIT at last year's level
- Costs for Group development projects as well as changed revenue mix and start-up costs within the framework of the significantly increased order intake affected EBIT
- Strong EBIT growth in the Lasers & Optical Systems segment

# Income statement Q1/2014: Earnings position almost unchanged compared with prior year



In million euros	Q1/2014	Q1/2013
Sales	136.9	132.0
Gross margin	35.0%	36.2%
EBITDA	14.8	15.9
EBIT	10.5	10.6
EBIT margin	7.7%	8.0%
Financial result	-1.5	-1.6
Earnings before tax	9.0	9.0
Earnings after tax	7.7	7.9
Earnings per share	0.13	0.14

- Gross margin lower than in prior year due to changed revenue mix and start-up costs for new customer projects
- Functional costs were overall stable
  - R+D expenses at prior year's level
  - Adminstrative expenses rose slightly in connection with the expansion of key group functions
- Financial result stable at same level as in prior year
- Tax loss carried forward: cash-effective tax rate of 11.9 percent (prior year 13.7 percent)

## Good order situation Order intake significantly higher than in prior year





Q1/2014

200

150

50

0



- All three segments contributed to the increase
- Order intake substantially exceeded revenue, Book-to-bill ratio: 1.17 (prior year 1.00)



Q1/2013

- Order backlog higher than at the end of 2013
  - All three segments recorded increase
  - 60% of the revenue planned for 2014 is already secured by orders on hand; this is the approximately same level as in the prior year

# Cash flow statement: Increase in working capital and strong cash flow of the previous quarter affected free cash flow



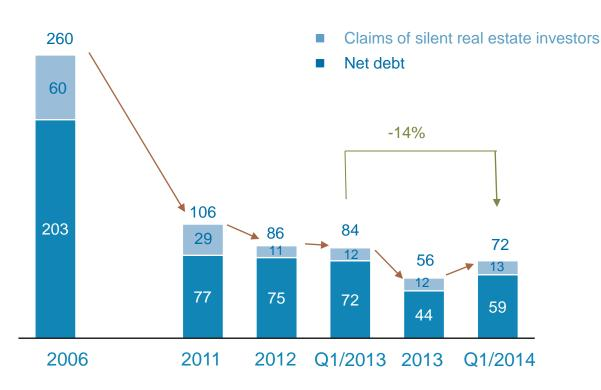
In million euros	Q1/14	Q1/13
Operating profit before working capital changes	14.8	15.2
Changes in working capital and other items	-20.5	-2.4
Cash flow from operating activities before taxes	-5.7	12.8
Cash flow from operative investing activities (tang. and intang. assets)	-5.1	-5.6
Free cash flow (before interest and taxes)	-10.7	7.2

- Working Capital rose to 216.1 million euros (prior year 195.6 million euros)
  - Rise in inventories by 10.6 million euros as required for revenue in 2014 and within the framework of the order intake that rose significantly (rise in working capital by 10.4%; increase in order intake by 21.4%)
  - Reduction in trade payables
  - Working capital ratio was at 34.7% just slightly higher than in prior year (prior year 34.4%)
- Free cash flow affected in particular by the changes in working capital described above and the strong cash flow in the previous quarter

# Target remains to further reduce net debt in the mid to long term



Reduction in net debt and the claims of silent real estate investors to Jenoptik (in million euros)



- Following a strong reduction in net debt in Q4/2013 it rose in Q1/2014 as a result of the increase in working capital
  - Compared with the same period in the prior year net debt reduced by 14%
- Equity ratio rose to 54.1 percent



- Jenoptik 1<sup>st</sup> quarter 2014
- Segment reporting
- Outlook
- Appendix



## Lasers & Optical Systems with largest share in Group revenue



Revenue: 136.9m euros

EBIT: 10.5m euros

### Group

Lasers & Optical Systems

42.8% of revenue

Lasers & Material Processing



Optical Systems



Metrology

29.8% of revenue

Industrial Metrology



Traffic Solutions



Technology competence in optoelectronics, joint use of distribution networks and shared services

Defense & Civil Systems

27.4% of revenue

Defense & Civil Systems



## Lasers & Optical Systems with strong 1st quarter







Metrology
Revenue in million euros



Defense & Civil Systems Revenue in million euros

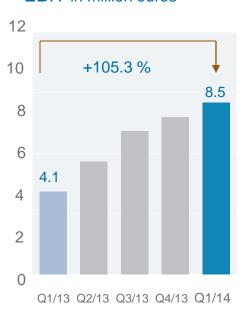


- Lasers & Optical Systems: Successful course of business, marked rise in revenue due to stronger demand for laser machines and higher revenue with the semiconductor equipment and health care industry
- **Metrology**: Revenue reduced as a result of restrained investments in the area of industrial metrology, rise in revenue in the Asian region
- **Defense & Civil Systems**: Postponement and extension in time frame of projects in the area of defense resulted in a decline in revenue

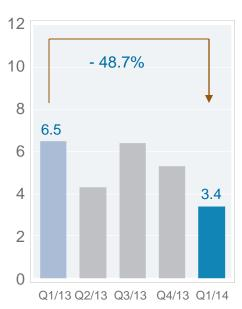
## Lasers & Optical Systems segment doubles EBIT



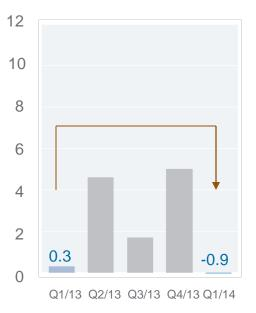
## Lasers & Optical Systems EBIT in million euros



Metrology
EBIT in million euros



Defense & Civil Systems EBIT in million euros



- Lasers & Optical Systems: As a result of the good development of revenue and a high-margin product mix EBIT could be doubled
- Metrology: Restrained development in revenue in industrial metrology resulted in EBIT decline
- **Defense & Civil Systems:** EBIT reduced due to lower revenue as well as seasonally and project-related weaker product mix

### All three segments recorded higher order intake



## Lasers & Optical Systems Order intake in million euros



Metrology
Order intake in million euros



Defense & Civil Systems
Order intake in million euros



- Lasers & Optical Systems: Order intake rose by more than a quarter; Book-to-bill ratio rose to 1.11
- **Metrology:** Order for stationary and mobile traffic monitoring in Kuwait received; Book-to-bill ratio increased to 1.10
- **Defense & Civil Systems:** Order received for military stabilization systems; Book-to-bill ratio climbed to 1.33

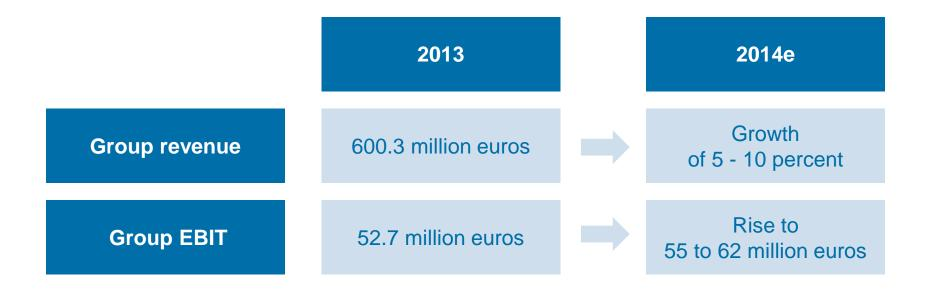


- Jenoptik 1<sup>st</sup> quarter 2014
- Segment reporting
- Outlook
- Appendix



## 2014: Stronger growth expected





- EBIT development will depend on economic trend, in particular in the semiconductor equipment and automotive industries
- Further expansion of international sales structures
- Projects for Group development such as JOE and Go-Lean will be continued
- Depending on developments in China, Europe and Germany

### 2014: Positive development in all segments expected



#### Lasers & Optical Systems



- Restrained but stable development expected in the semiconductor equipment industry
- Rising sales with other industries, e.g. life sciences / medical technology / automotive industry
- Further expansion of systems business

Revenue growth of up to 10 percent

### Metrology



- Globally growing demand for more efficient drives and the necessary measuring technology
- Execution of major international orders in the area of traffic safety
- After strong increase in last two years development in industrial metrology is restrained at the moment

Revenue at prior year's level

#### Defense & Civil Systems



- Stable business development ensured by long-term major orders
- Internationalization, costs for market entry in USA
- Stronger focus on civil applications

Slight revenue growth

## Our target: to continue profitable growth





### Our mid-term targets


- Continuation of approx. 10 percent growth per year over the cycle
- Revenue of 800 million euros
   by 2017 (without larger acquisitions), of which more than
   40 percent in Asia and America
- EBIT margin of 9 -10 percent over the cycle

#### External factors may influence development:

- Uncertainty regarding the developments in Ukraine and Russia continues
- Export discussions in Germany
- Volatility and unpredictability of markets is continuing
- However, positive development in Asia and US expected, Europe (including Germany) under pressure due to political situation in Eastern Europe



- Jenoptik 1<sup>st</sup> quarter 2014
- Segment reporting
- Outlook
- Appendix



### **Dates and Contact**



- May 13, 2014
- May 14 15, 2014
- May 22, 2014
- May 27, 2014
- June 12, 2014

Results of 1st quarter 2014, conference call

German Mid Cap Investment Conference Commerzbank, Boston / New York

Berenberg conference, Paris

Roadshow Vienna

Annual General Meeting, Weimar

## Thomas Fritsche JENOPTIK AG

Head Investor Relations Phone: +49 (0)3641-652291 thomas.fritsche@jenoptik.com



Dr. Michael Mertin President & CEO JENOPTIK AG



Rüdiger Andreas Günther CFO
JENOPTIK AG

### Disclaimer



This presentation can contain forward-looking statements that are based on current expectations and certain assumptions of the management of the Jenoptik Group. A variety of known and unknown risks, uncertainties and other factors can cause the actual results, the financial situation, the development or the performance of the company to be materially different from the announced forward-looking statements. Such factors can be, among others, changes in currency exchange rates and interest rates, the introduction of competing products or the change of the business strategy. The company does not assume any obligation to update such forward-looking statements in the light of future developments.